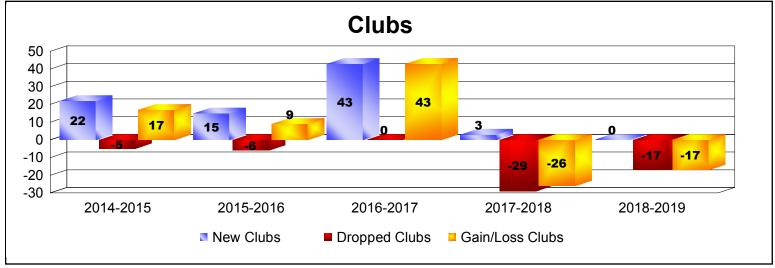
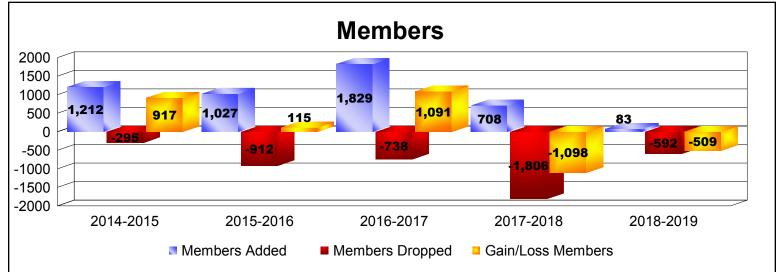
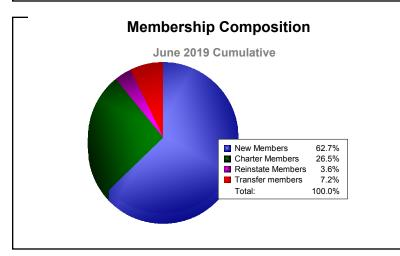
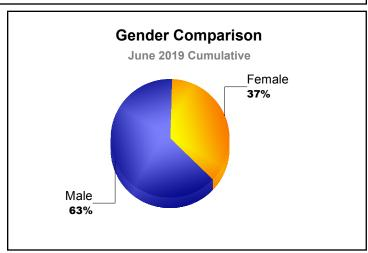
District 383 As of June 2019 Cumulative

Year	New Clubs	Dropped Clubs	Gain/ Loss Clubs	New Members	Charter Members	Reinstate Members	Transfer Members	Total Member Added	Total Members Dropped	Gain/ Loss Members
2014-2015	22	-5	17	500	699	5	8	1212	-295	917
2015-2016	15	-6	9	470	518	28	11	1027	-912	115
2016-2017	43	0	43	532	1278	13	6	1829	-738	1091
2017-2018	3	-29	-26	318	284	83	23	708	-1806	-1098
2018-2019	0	-17	-17	52	22	3	6	83	-592	-509
Average	17	-11	5	374	560	26	11	972	-869	103









MBR0065 Page 1 of 1 10/3/2019 3:09:48PM